

## Silvio Bambini Ornithological Museum

## PAPER DIORAMA

Instructions:



1- Print out the didactical material provided on A<sub>3</sub>/A<sub>4</sub> sheet of paper or cardboard




2- After reading the legend which identifies the different animal species, write their names in capital letters in the rectangular box below each image







3- Cut out each animal image carefully around the lines



4- Fold the rectangular box of each piece in order to create a base for a standing card



5- Place each piece on the diorama making sure each one of them is correctly placed in their habitat



Realized with the funding of the Umbria Region

